SOLE RUTLAND 2 Bdrm + Den Interior: 1,090 - 1,100 sq. ft.

Exterior: 75 – 248 sq.ft. Plan A



solerutland.com 615 Rutland Road, Kelowna, BC sales@soleliving.ca

change without notice. All drawings and renderings are artist's conceptions only. Floor plans as represented in this document are not to scale. E. & O.E.



SOLE RUTLAND 2 Bed + Den

Interior: 1,086 –1,088 sq. ft. Exterior: 77 – 181 sq. ft. Plan B



solerutland.com 615 Rutland Road, Kelowna, BC sales@soleliving.ca

change without notice. All drawings and renderings are artist's conceptions only. Floor plans as represented in this document are not to scale. E. & O.E.



SOLE RUTLAND 3 Bedroom

Interior: 1,087 sq. ft. Exterior: 245 sq. ft. Plan C



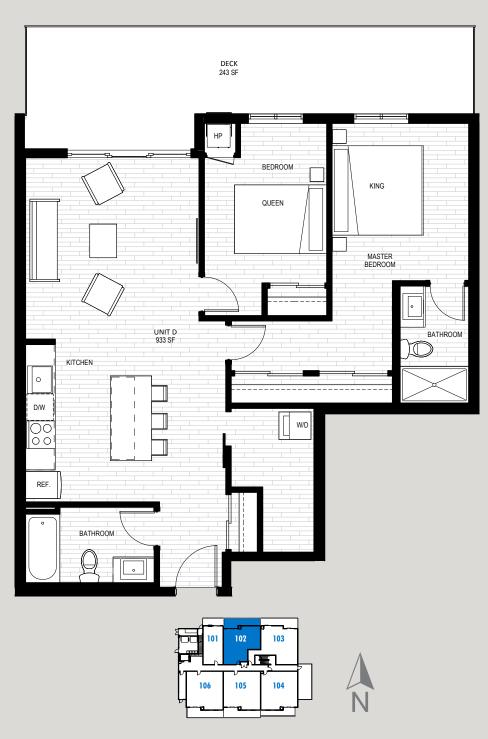
solerutland.com 615 Rutland Road, Kelowna, BC sales@soleliving.ca

change without notice. All drawings and renderings are artist's conceptions only. Floor plans as represented in this document are not to scale. E. & O.E.



SOLE RUTLAND 2 Bedroom

Interior: 933 sq. ft. Exterior: 243 sq. ft. Plan D



1st Floor

solerutland.com 615 Rutland Road, Kelowna, BC sales@soleliving.ca

change without notice. All drawings and renderings are artist's conceptions only. Floor plans as represented in this document are not to scale. E. & O.E.



SOLE RUTLAND 3 Bedroom

Interior: 1,292 sq. ft. Exterior: 77 sq. ft. Plan E



solerutland.com 615 Rutland Road, Kelowna, BC sales@soleliving.ca

change without notice. All drawings and renderings are artist's conceptions only. Floor plans as represented in this document are not to scale. E. & O.E.



SOLE RUTLAND 2 Bed + Den

Interior: 1,041 sq. ft. Exterior: 76 sq. ft. Plan F





2nd Floor

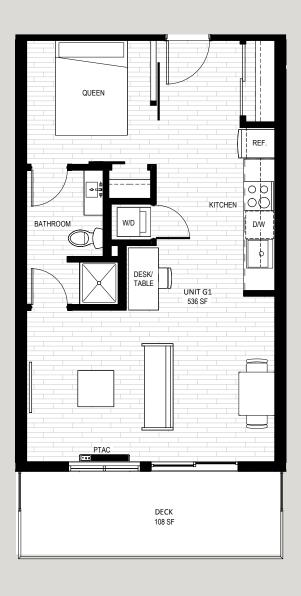
solerutland.com 615 Rutland Road, Kelowna, BC sales@soleliving.ca

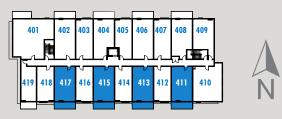
change without notice. All drawings and renderings are artist's conceptions only. Floor plans as represented in this document are not to scale. E. & O.E.



SOLE RUTLAND 1 Bedroom Interior: 536 sq. ft.

Exterior:108 sq. ft. Plan G1





4th Floor

solerutland.com 615 Rutland Road, Kelowna, BC sales@soleliving.ca

change without notice. All drawings and renderings are artist's conceptions only. Floor plans as represented in this document are not to scale. E. & O.E.



SOLE RUTLAND Jr 2 Bedroom Interior: 573 sq. ft.

Interior: 573 sq. ft. Exterior: 108 sq. ft. Plan G2



solerutland.com 615 Rutland Road, Kelowna, BC sales@soleliving.ca

Dimensions, layouts and specifications are approximates only and subject to change without notice. All drawings and renderings are artist's conceptions only. Floor plans as represented in this document are not to scale. E. & O.E.



SOLE RUTLAND Jr 2 Bedroom Interior: 581 sq. ft.

Interior: 581 sq. ft. Exterior: 108 sq. ft. Plan G2a



solerutland.com 615 Rutland Road, Kelowna, BC sales@soleliving.ca

Dimensions, layouts and specifications are approximates only and subject to change without notice. All drawings and renderings are artist's conceptions only. Floor plans as represented in this document are not to scale. E. & O.E.



SOIE RUTLAND Jr 2 Bedroom Interior: 617-618 sq. ft.

Interior: 617 – 618 sq. ft. Exterior: 0 – 118 sq. ft. Plan H



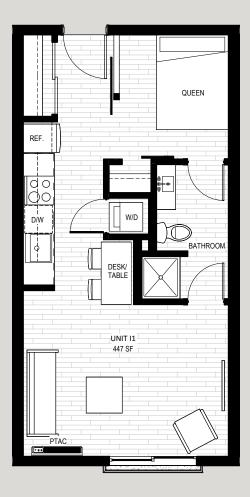
solerutland.com 615 Rutland Road, Kelowna, BC sales@soleliving.ca

Dimensions, layouts and specifications are approximates only and subject to change without notice. All drawings and renderings are artist's conceptions only. Floor plans as represented in this document are not to scale. E. & O.E.



SOLE | RUTLAND | Bedroom Interior: 447 sq. ft.

Plan I1





4th Floor

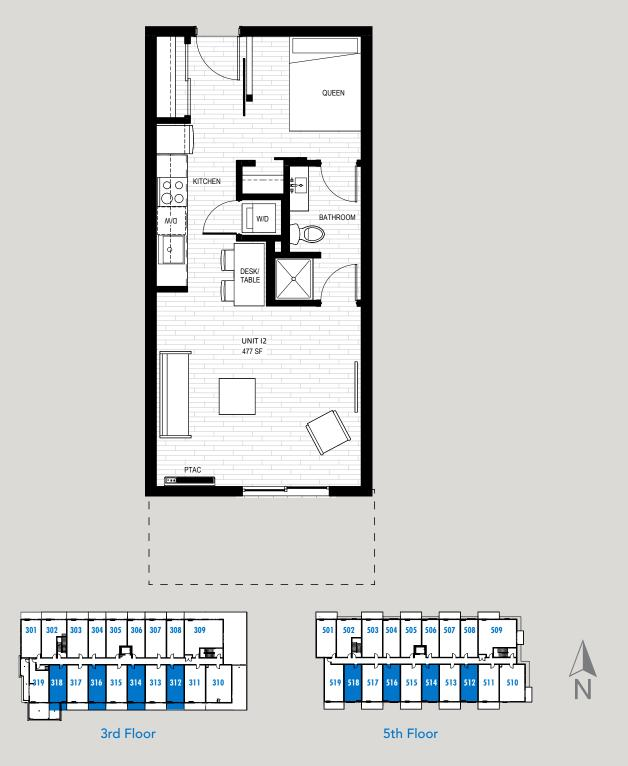
solerutland.com 615 Rutland Road, Kelowna, BC sales@soleliving.ca

change without notice. All drawings and renderings are artist's conceptions only. Floor plans as represented in this document are not to scale. E. & O.E.



SOLE RUTLAND 1 Bedroom Interior: 477 sq. ft.

Interior: 477 sq. ft. Exterior: 0 – 123 sq. ft. Plan I2



solerutland.com 615 Rutland Road, Kelowna, BC sales@soleliving.ca

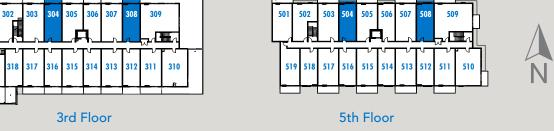
Dimensions, layouts and specifications are approximates only and subject to change without notice. All drawings and renderings are artist's conceptions only. Floor plans as represented in this document are not to scale. E. & O.E.



SOIE RUTLAND 1 Bedroom Interior: 484 sq. ft.

Interior: 484 sq. ft. Exterior: 0 – 90 sq. ft. Plan I2a





solerutland.com 615 Rutland Road, Kelowna, BC sales@soleliving.ca

Dimensions, layouts and specifications are approximates only and subject to change without notice. All drawings and renderings are artist's conceptions only. Floor plans as represented in this document are not to scale. E. & O.E.

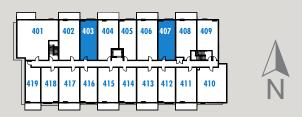
301



SOLE RUTLAND 1 Bedroom Interior: 515 sq. ft.

Plan I3





solerutland.com 615 Rutland Road, Kelowna, BC sales@soleliving.ca

change without notice. All drawings and renderings are artist's conceptions only. Floor plans as represented in this document are not to scale. E. & O.E.



SOIE RUTLAND 1 Bedroom Interior: 551 sq. ft.

Exterior: 103 - 108 sq. ft. Plan J



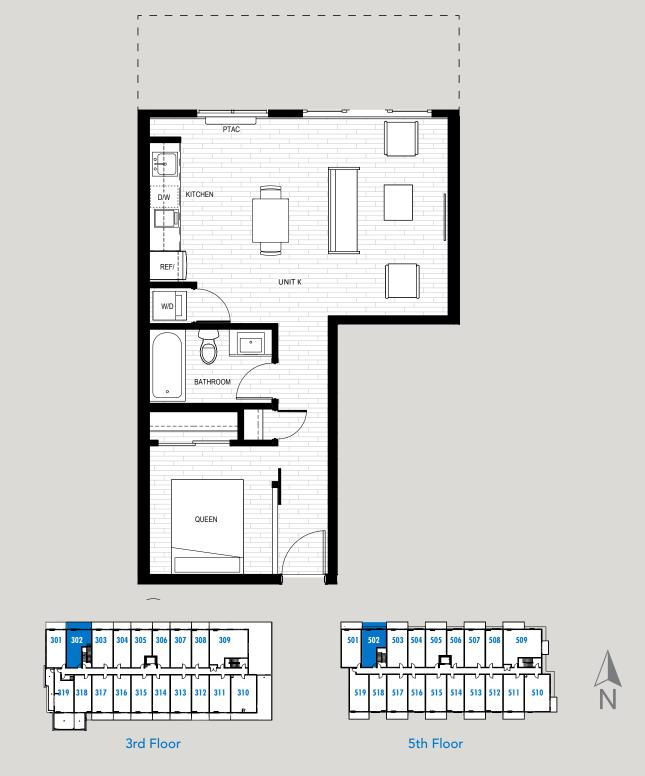
solerutland.com 615 Rutland Road, Kelowna, BC sales@soleliving.ca

change without notice. All drawings and renderings are artist's conceptions only. Floor plans as represented in this document are not to scale. E. & O.E.



SOLE RUTLAND 1 Bedroom Interior: 545 – 554 sq. ft.

Exterior: 0 – 129 sq. ft. Plan K



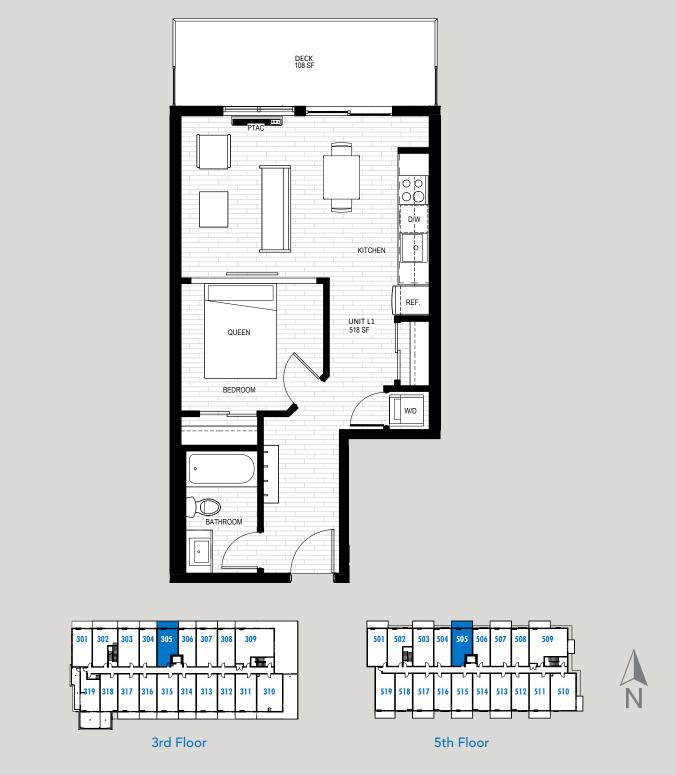
solerutland.com 615 Rutland Road, Kelowna, BC sales@soleliving.ca

change without notice. All drawings and renderings are artist's conceptions only. Floor plans as represented in this document are not to scale. E. & O.E.



SOLE RUTLAND 1 Bedroom Interior: 518 sq. ft.

Exterior: 108 sq. ft. Plan L1



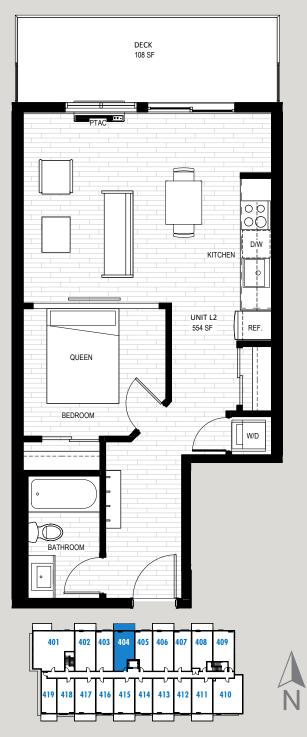
solerutland.com 615 Rutland Road, Kelowna, BC sales@soleliving.ca

change without notice. All drawings and renderings are artist's conceptions only. Floor plans as represented in this document are not to scale. E. & O.E.



SOLE RUTLAND 1 Bedroom Interior: 554 sq. ft.

Exterior: 108 sq. ft. Plan L2



4th Floor

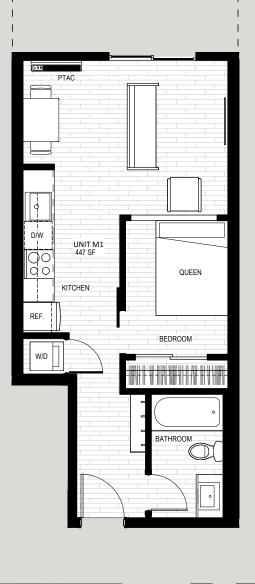
solerutland.com 615 Rutland Road, Kelowna, BC sales@soleliving.ca

change without notice. All drawings and renderings are artist's conceptions only. Floor plans as represented in this document are not to scale. E. & O.E.



SOLE RUTLAND 1 Bedroom Interior: 447 sq. ft.

Interior: 447 sq. ft. Exterior: 0 – 90 sq. ft. Plan M1





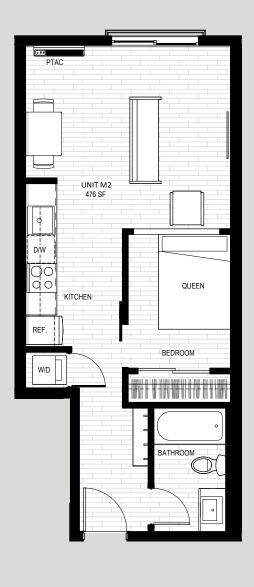
solerutland.com 615 Rutland Road, Kelowna, BC sales@soleliving.ca

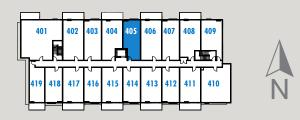
Dimensions, layouts and specifications are approximates only and subject to change without notice. All drawings and renderings are artist's conceptions only. Floor plans as represented in this document are not to scale. E. & O.E.



SOLE RUTLAND 1 Bedroom Interior: 476 sq. ft.

Plan M2





4th Floor

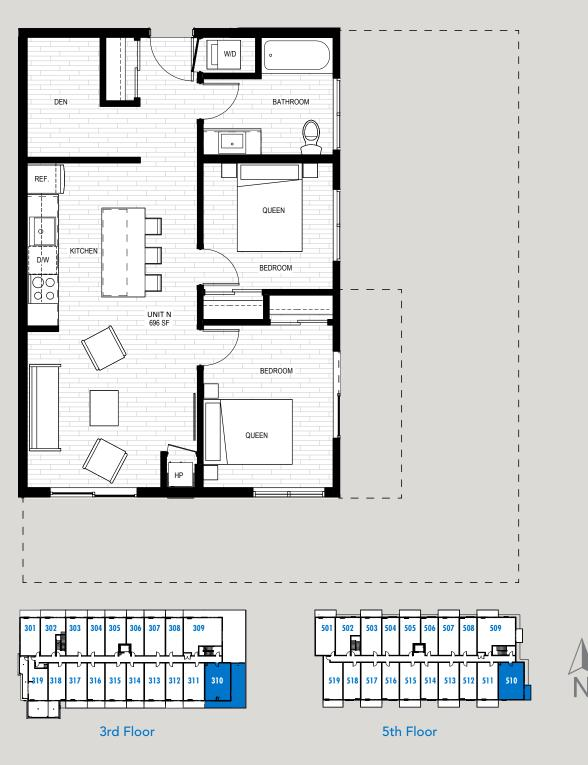
solerutland.com 615 Rutland Road, Kelowna, BC sales@soleliving.ca

change without notice. All drawings and renderings are artist's conceptions only. Floor plans as represented in this document are not to scale. E. & O.E.



SOLE | RUTLAND Jr 2 Bdrm +Den

Interior: 696 sq. ft. Exterior: 69 – 597 sq. ft. Plan N



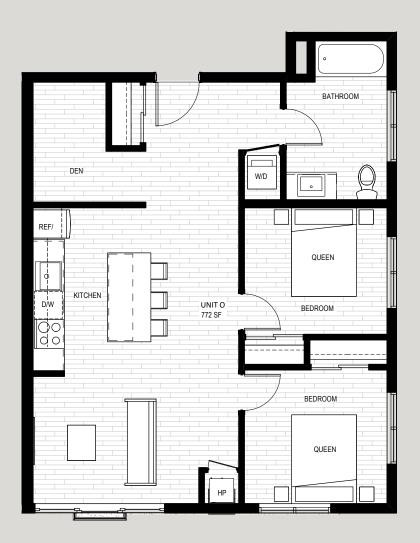
solerutland.com 615 Rutland Road, Kelowna, BC sales@soleliving.ca

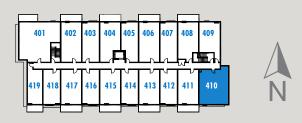
Dimensions, layouts and specifications are approximates only and subject to change without notice. All drawings and renderings are artist's conceptions only. Floor plans as represented in this document are not to scale. E. & O.E.



SOIE | RUTLAND Jr 2 Bdrm + Den Interior: 772 sq. ft.

Plan O





4th Floor

solerutland.com 615 Rutland Road, Kelowna, BC sales@soleliving.ca

change without notice. All drawings and renderings are artist's conceptions only. Floor plans as represented in this document are not to scale. E. & O.E.



SOLE RUTLAND 2 Bedroom Interior: 876 sq. ft.

Interior: 876 sq. ft. Exterior: 171 – 1,049 sq. ft. Plan P



solerutland.com 615 Rutland Road, Kelowna, BC sales@soleliving.ca

Dimensions, layouts and specifications are approximates only and subject to change without notice. All drawings and renderings are artist's conceptions only. Floor plans as represented in this document are not to scale. E. & O.E.



SOIE RUTLAND 1 Bedroom Interior: 559 sq. ft.

Exterior: 108 sq. ft. Plan Q



4th Floor

solerutland.com 615 Rutland Road, Kelowna, BC sales@soleliving.ca

change without notice. All drawings and renderings are artist's conceptions only. Floor plans as represented in this document are not to scale. E. & O.E.



SOIE RUTLAND 1 Bedroom Interior: 519 sq. ft.

Plan R



4th Floor

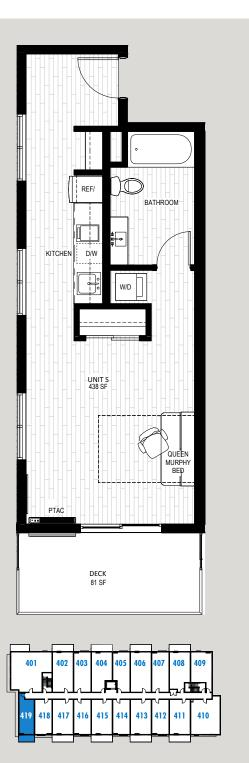
solerutland.com 615 Rutland Road, Kelowna, BC sales@soleliving.ca

change without notice. All drawings and renderings are artist's conceptions only. Floor plans as represented in this document are not to scale. E. & O.E.



SOIE RUTLAND Studio Interior: 438 sq. ft.

Exterior: 81 sq. ft. Plan S



solerutland.com 615 Rutland Road, Kelowna, BC sales@soleliving.ca

change without notice. All drawings and renderings are artist's conceptions only. Floor plans as represented in this document are not to scale. E. & O.E.



SOLE RUTLAND 2 Bedroom Interior: 1,053 sq. ft.

Exterior: 97 sq. ft. Plan T



solerutland.com 615 Rutland Road, Kelowna, BC sales@soleliving.ca

change without notice. All drawings and renderings are artist's conceptions only. Floor plans as represented in this document are not to scale. E. & O.E.



SOLE RUTLAND 1 Bedroom Interior: 562 sq. ft.

Interior: 562 sq. ft. Exterior: 101 sq. ft. Plan U



solerutland.com 615 Rutland Road, Kelowna, BC sales@soleliving.ca

Dimensions, layouts and specifications are approximates only and subject to change without notice. All drawings and renderings are artist's conceptions only. Floor plans as represented in this document are not to scale. E. & O.E.

